

To Serve with Quality

# **ENGLISH LANGUAGE PRIMARY FIVE** (Foundation)

2025

Vision: A learning community of effective communicators of the English Language Mission: Building A Strong Foundation and Rich Language for All

#### **PRIMARY 5 FOUNDATION**

#### **OVERVIEW OF THE ENGLISH LANGUAGE CURRICULUM @ SQPS**

#### **LEARNING MATERIALS & WORKSHEETS**

- STELLAR Readers
- STELLAR Learning Sheets
- Marshall Cavendish English Listening Comprehension & Oral P5
- Spelling/Dictation Tests
- **Journal Exercises**
- **Composition Writing Exercises**
- Situational Writing Exercises
- **Level Worksheets**
- **Practice Papers**
- Student Learning Space (SLS)

### **SCHOOL-BASED PROGRAMMES**

- Reading Culture @SQPS:
  - Reading for Leisure
  - Reading Period
  - Read@School Project in collaboration with National Library Board (NLB)
  - Reading Events

#### **ASSESSMENT**

- Alternative Assessment
- Semestral Assessment (End-of-Year)

#### **Desired EL Learner Outcomes**

The English Language Syllabus 2020 (ELS 2020) seeks to develop our students to become:

- 1. Empathetic Communicators who possess the values and dispositions to listen actively to different points of view. We want them to be able to communicate confidently, effectively and sensitively, with the wider and more diverse communities both in and out of Singapore.
- 2. **Discerning Readers** who are able to process and evaluate information with discernment and distinguish fact from falsehood. They will possess a broad worldview and can respond to information closely and critically according to purpose, audience, context and culture.
- 3. Creative Inquirers who can apply critical literacies in diverse contexts to explore real world issues. They will be able to gather and synthesise information from diverse print, non-print and digital networked sources, and co-create knowledge and solutions in familiar or new contexts.

#### STELLAR: STrategies for English Language Learning And Reading

#### What is STELLAR?

STELLAR aims to strengthen both language and reading skills as well as promote a positive attitude towards reading in the foundational years through the use of well-established, learnercentred and developmentally appropriate pedagogical approaches using authentic children's literature.

#### **STELLAR & Language Learning**

The teaching and learning of English is done through the use of more speaking and listening activities. Children learn reading and writing using rich and interesting books, with discussions led by the teacher.

#### The STELLAR curriculum:

- Is very comprehensive
- Integrates all language skills
- Skills are enhanced through daily practice
- Key language items are explicitly taught to children

#### Classroom environment is:

- focused on children's interaction rather than on teacher talk
- enriched with children's written language
- filled with various reading materials for children's use

#### English language learning is achieved through:

- vocabulary learned in books
- expression of thoughts in oral and written forms
- discussions with other children and the teacher
- informal peer interaction

# **P5 STELLAR – LIST OF TITLES**

	Teaching Titles
1	Mei's Memorable Morning
2	Coolie Boy (+ infographic on bullying)
3	Aunty Lin's Story
4	Creative Recycling
5	On the Job with a Photographer
6	An Unusual Friendship
7	Dogs with Jobs
8	Martial Arts

#### **LEARNING TARGETS FOR STUDENTS**

#### Writing

- 1. Write to suit Purpose, Audience and Context in a way that is clear and effective
- 2. Use appropriate register and tone in a variety of texts
- 3. Generate and select relevant ideas, organising and expressing them in a coherent and cohesive manner
- 4. Use correct grammar, spelling and punctuation
- 5. Use a variety of vocabulary appropriately, with clarity and precision

#### **Language Use and Comprehension**

- 1. Demonstrate comprehension of a range of texts at the literal and inferential levels
- 2. Draw conclusions by reading and/or viewing closely and critically
- 3. Show understanding of how contextual use of lexical and grammatical items shapes meaning
- 4. Demonstrate the correct use of grammar, spelling and punctuation, and the appropriate use of vocabulary in given contexts

#### **Listening Comprehension**

- 1. Demonstrate understanding of the content of a variety of spoken texts at the literal and inferential levels
- 2. Identify key messages, main ideas and details in a variety of spoken texts
- 3. Infer and draw conclusions by listening critically

#### **Oral Communication**

- 1. Read with good pronunciation, clear articulation and appropriate intonation in order to convey the information, ideas and feelings in a passage
- 2. Produce a well-paced, fluent reading of a passage
- 3. Express personal opinions, ideas and experiences clearly and effectively in conversing with others
- 4. Speak fluently and with grammatical accuracy, using appropriate vocabulary and structures

#### PROGRAMMES AND ACTIVITIES

#### **Spelling Tests**

- Aims to build students' ability to spell accurately for writing fluency and speed. It will also strengthen their word recognition and vocabulary development.
- Words to be tested for Spelling are deemed useful (e.g. high frequency words or words that will help them in their composition writing) and are decided by the teacher based on the learning needs of students. At least 3 words or phrases are tested per Spelling test.
- Spelling/Dictation is done in an exercise book. For Spelling corrections, student re-writes a word 3 times for every wrong word.
- Spelling/Dictation is conducted once a week.

#### **Journal Exercises**

- Aims to encourage students to express their feelings and thoughts through writing of a variety of topics e.g. personal experiences, reflections on events.
- Topics given tap on students' prior knowledge and personal experiences.
- Journal entries are done in a jotter book. The focus of the teacher's marking is on the quality of the ideas in the journal and not on the identification of language errors made.
- Journal is done once a week.

#### **Composition Writing Exercises**

- Aims to equip students with the skills to write compositions that are creative and interesting.
- Students are to write compositions of at least 120 words each based on a series of 3 pictures & 1 question mark with 3 helping words or phrases per picture.
- Students will be supported in every writing assignment through scaffolding activities such as brainstorming of words and phrases relevant to the writing piece.

#### **Situational Writing Exercises**

Aims to equip students with the skills to write a short functional piece (e.g. letter, email) to suit the purpose, audience and context of a given situation.

#### **Level Worksheets**

- Aims to equip students with the necessary practice to promote retention and application. Worksheets given are on the different components of language learning e.g.
  - o Grammar worksheets revising the various word classes (e.g. nouns, verbs, pronouns,
  - Vocabulary worksheets that expose students to a varied spectrum of words and usage
  - Synthesis and transformation worksheets teaching the skills of combining sentences using grammar and sentence structures learnt

#### **Practice Papers**

Aims to provide students with the practice to familiarise themselves with the test format that they are going to sit for at the end of each term i.e. Continual Assessment 1 at the end of Term 1, Semestral Assessment 1 at the end of Term 2, Continual Assessment 2 at the end of Term 3 and Semestral Assessment 2 at the end of Term 4.

#### **Others**

The Basic Spelling Vocabulary list (Grades 1 to 5) was devised to help educators know the spelling words that should be taught to children. The list contains words that children use commonly in their writing so they need to be able to spell these words correctly. The words for each grade level were based on difficulty, pattern of occurrence in children's writing across grades, and grade placement on current vocabulary lists and spelling materials. The list for Grade 5 (i.e. Primary 5) is provided in the handbook (see Appendix 1).

[Source: The Basic Spelling Vocabulary List by Steve Graham, Karen R. Harris, Connie Loynachan at https://www.readingrockets.org/]

#### Reading Culture @ SQPS

The school has embarked on a whole school approach to prepare students to be proficient readers by developing in them a passion to read and also teaching them how to read. Students will be taught to set goals for reading and to select books that cater to their age and interest levels. Positive reading experiences are provided through activities such as book talks, storytelling sessions and providing incentives for avid readers. Programmes and activities have been planned to build a reading culture that develops students into avid readers:

#### (A) Reading for Leisure

- Students are encouraged to read without interruption whenever opportunity arises e.g. prior to assembly and after recess.
- Teachers and School Leaders role model by reading with and to the students.

#### (B) Reading Period

 One period per week is set aside for reading where students engage in book exploration & extension activities. The aim is to allow students to spend time on leisure reading & encourage them to read more.

#### (C) Read@School Project in collaboration with National Library Board (NLB)

The school has been working with NLB since 2014 to carry out a series of reading activities with the aim to nurture readers in our students. There are assembly programmes such as Book Buzz to promote books appropriate for students and storytelling. Other activities include Read Swap Share and Mass Borrowing.

#### (E) Reading Events

An event that students look forward to is the Book Fiesta which started in 2017. The purpose of the event is to create a vibrant environment for students and teachers to enjoy stories and to enact these stories in fun ways. Based on themes such as 'Fairy Tales', preevent classroom activities are conducted to help students enjoy the stories. Students and teachers are encouraged to dress up as their favourite characters using recycled materials. making the stories come alive before our very eyes. reading with them to nurture positive relationships and to better support our students' reading.

- Our school's recommended reading list for Upper Primary (P5 & P6) (see Appendix 2) serves to provide some suggestions on the books that are appropriate for the level. These books may also be found in our school library.
- Below is a list of suggested websites for listening to & reading books online:

Website	Description	Link
discoverReads	discoverReads is an open- access site that is part of National Library Board. It has a whole spectrum of eResources that cater to the needs and interests of primary and secondary school students. eBooks are available for loan to the public with a myLibrary username. Go to https://childrenandteens.nlb.g ov.sg/our-faqs for a step-to- step guide on setting up a myLibrary ID. Once you have signed in, you will have access to eResources such as books, newspapers and magazines.	https://childrenandteens.nlb.gov.sg/
TumbleBooks @NLB	TumbleBook Library is a collection of animated, talking picture books. Requires NLB's myLibrary login.	https://eresources.nlb.gov.sg/main/Pages/Primary
Epic	Over 40,000 ebooks and audio books available. Requires registration.	https://www.getepic.com/
BookDash	Book Dash is a South African publisher of free books for very young children.	https://bookdash.org/
Free Kids Books	Free Kids Books is a library of children's books, literary resources, and textbooks, available online and for download in pdf format.	https://freekidsbooks.org/
Raz-Kids: Reading A - Z	Raz-Kids: Reading A - Z is a website with leveled ebooks and equizzes for interactive reading practice. It includes digital and mobile access and 29 reading levels.	http://www.raz-kids.com

Website	Description	Link
Vooks	Vooks is a library of kids' favourite picture books that come to life through animation. The books are read aloud and the words appear on the screen too.	http://www.vooks.com
Storyline Online	Storyline Online is a website that provides reading aloud to kids, brought to you by the Screen Actors Guild. Listen to and watch celebrities read aloud!	http://storylineonline.net
Audible	Audible is a collection of audio books. The books range from 0 – 13 years. Listen to books from award winners, best sellers and series.	http://www.audible.com
Storynory	Storynory is an educational website for free audio stories for kids. Stories include fairy tales, classics, poems and rhymes. The words appear on the screen too.	http://www.storynory.com

#### **ASSESSMENT**

Alternative assessment in Terms 1, 2 and 3 will come in the form of bite-sized assessments such as a short quiz on grammar and vocabulary items learnt in that particular term. It can also be a reading aloud or listening comprehension task.

The format and topics for End-of-Year Examination for English Language (Foundation) are as follows:

End-of-Year Examination Format		Topics	
Components Oral Listening Comprehension	<b>Marks</b> 20 15	Duration About 10 min About 35 min	<ol> <li>Unit 1 – Mei's Memorable Morning</li> <li>Unit 2 – Coolie Boy</li> <li>Unit 3 – Aunty Lin's Story</li> <li>Unit 4 – Creative Recycling</li> <li>Unit 5 – On the Job with a Photographer</li> </ol>
Paper 1 Situational and Continuous Writing	25	1 h 10 min	6. Unit 6 – An Unusual Friendship 7. Unit 7 – Dogs with Jobs 8. Unit 8 – Martial Arts
Paper 2  Language Use  - Grammar  - Punctuation  - Vocabulary  - Visual Text     Comprehension  - Form Filling  - Editing for Grammar  - Editing for Spelling  - Synthesis  - Comprehension     Cloze  - Comprehension OE	40	1 h	Note:  The topics listed serve as a guide only. Due to its nature as a language-based paper, some of the items will test a child's knowledge beyond the units stated above. Test items may include language items from previous years. These items will be within what the child at their level should be able to handle.
Total	100		

#### Paper 1 (Writing)

#### Part 1 (Situational Writing): (see Appendix 3 for sample question)

Students write a short functional piece (e.g., a letter or an email) to suit the purpose, audience and context of a given situation.

Student's answer needs to show the following very clearly in order to do well:

- Who the intended recipient is
- Who the writer is
- Start with an appropriate greeting
- End with an appropriate signing off
- Why the writer is writing the functional piece
- Appropriate tone of email e.g. welcoming and friendly for informal functional piece
- Correct register used (i.e. the style of language, grammar, and words used for particular situations)

#### Part 2 (Continuous Writing): (see Appendix 4 for sample question)

Students write a composition of at least 120 words in continuous prose based on a series of pictures.

Some pointers to take note of when doing continuous writing:

- Marks are awarded for two areas namely (a) content and (b) language and organisation.
- Students are to come up with a storyline based on all the pictures provided and give an appropriate ending to the story
- The ideas should be relevant, interesting and thoroughly developed.
- Spelling and punctuation errors are considered minor, while all other errors are considered major.

As part of school practice, a checklist is issued to students to inform them how well they have done for their writing piece after the marking of Paper 1 is completed. (see Appendix 5 for the composition checklist) Students may use this feedback to know the area(s) for improvement.

#### Paper 2 (Language Use and Comprehension)

This paper comprises 15 multiple-choice questions and 22 open-ended questions which assess candidates' ability to use language appropriately in context and to comprehend a variety of written and multimodal texts at the literal and inferential levels.

Below are some strategies that students are encouraged to use for completing comprehension cloze and comprehension:

#### Comprehension Cloze

#### Strategy 1:

- 1. First reading Read the passage first to understand the context
- 2. Look out for contextual clues
- 3. Read the passage again to check the answers

Strategy 2: Identifying word classes for Comprehension Cloze

Students were taught to use clues found in the passage to identify the word classes as it would help to narrow down the answer pool for the identified blank.

#### Comprehension

#### Strategy 1:

- 1. First reading Skim through the text to get a general idea
- 2. Read all the questions and form predictions
- 3. Second reading Scan the text for specific information that answers the questions

#### Strategy 2: Visualisation or Annotation

As students read a passage, they either draw pictures (i.e. visualisation) or jot down notes (i.e. annotation) in the passage to help them understand the passage better.

#### Paper 3 (Listening Comprehension)

This paper comprises 15 multiple-choice questions which assess candidates' ability to comprehend spoken English. The tasks may be based on a variety of types of audio texts, e.g., texts that recount, entertain, instruct, describe, inform, explain, respond, argue, evaluate and/or persuade. Graphic representations will be used for the first four items. Each text will be read twice. Time will be given for candidates to read the guestions before the first reading of each text.

#### Paper 4 (Oral Communication)

This paper comprises two parts which are not linked thematically.

Part 1 (Reading Aloud): (see Appendix 6 for sample passage)

Candidates read aloud a text.

Students are assessed on their ability to

- pronounce and articulate words clearly
- read fluently with appropriate expression and rhythm

#### Part 2 (Stimulus-Based Conversation): (see Appendix 7 for sample question)

Candidates engage in a conversation with the Examiners on a topic based on a photo stimulus.

Students are assessed on their ability to

- give a personal response to a visual stimulus
- engage in a conversation on a relevant topic

As part of school practice, a checklist is issued to students to inform them how well they have done after the oral assessment. (see Appendix 8 for the oral checklist) Students may use this feedback to know the area(s) for improvement.

# Appendix 1 – The Basic Spelling Vocabulary List (Grade 5)

Words that children have difficulty spelling correctly are marked with an asterisk\*.

although	different*	planet	suddenly
America	evening	present	suppose*
among	favourite	president	surely*
arrive	finally*	principal*	surprise*
attention	future	probably*	they're*
beautiful*	happiest	problem	through
countries	happiness	receive*	usually
course*	important	sentence	
cousin*	interest	several	
decide	piece	special	

# Appendix 2 – Upper Primary Recommended Reading List (books available in Shuqun library)

Title	Author
CLASSICS	
Gulliver's Travels	Swift Jonathan
Heidi	Church Lisa R
Little Women	Alcott,Louis May
Little Women: A Modern Retelling	Laura Schaefer
The Adventures of Tom Sawyer	Woodside, Martin
The Chronicles of Narnia	C. S. Lewis
The Lion, The Witch & The Wardrobe	C. S. Lewis
The Pied Piper of Hamelin	Lemieux, Michèle
The Wizard of Oz	Baum, L. Frank
Award Winning (UP)	
The Boy at The Back Of The Class	Onjali Q. Rauf
Dragon Daughter (UP)	Flanagan, Liz
Dancing On The Edge	Nolan, Han
Trumpet of the Swan	White, E. B.
The War That Saved My Life	Bradley, Kimberly Brubaker
Hoot	Hiaasen, Carl
A Single Shard	Park, Linda Sue
Paperboy	Vawter, Vince
The View From Saturday	Konisburg, E. L.
Number The Stars	Lowry, Lois
Inside Out and Back Again	Lai, Thanhha
The Girl Who Drank The Moon	Barnhill, Kelly Regan
The One & Only Ivan	Applegate, Katherine
When Stars Are Scattered	Yolen, Jane
The Boy On The Wooden Box	Leyson, Leon
NOVELS	
Effie Starr Zook Has One More Question	Martha Freeman
Shabanu	Linda Sue Park
Shouting At The Rain	Lynda Mullaly Hunt
Fish In A Tree	Lynda Mullaly Hunt
A Long Walk To Water	Linda Sue Park
Auggie & Me	R.J. Palacio
Everything Sad Is Untrue	Daniel Nayeri
When You Trap A Tiger	Tae Keller
Wonder	R.J. Palacio

Walking With Miss Millie	Tamara Bundy
Toto-Chan: The Little Girl At The Window	Tetsuko Kuoyanagi
Patina	Jason Reynolds
Ghost	Jason Reynolds
Sofia and The Utopia Machine	Judith Huang
Conta and The Geople Machine	- Caditi Fracting
MYSTERY SERIES	
Sherlock Sam	Low, A.J
Sammy Keyes	Van Draanen
The Adventures of Sherlock Holmes	Sasaki, Chris
Mr Midnight	James,Lee
Mount Emily	Low Ying Ping
Hardy Boys	Franklin W.Dixon
TheFamous Five	Enid Blyton
The Secret Seven	Enid Blyton
Malory Towers	Enid Blyton
The Mystery: The Find-Outers	Enid Blyton
•	
SCI-FI SERIES	
Flsahback Four	Dan,Gutman
D.A.T.A	Hada Hopper
Story Thieves	James Riley
Star Wars: Jedi Academy	Emma,Grange
Danger Dan and Gadget Girl	Tan, Lesley-Anne
SERIES BOOKS	
Diary of A Minecraft Zombie	Zack Zombie
Harry Potter by J.K. Rowling	J.K. Rowling
Princess Academy	Hale, Shannon
Hobbit	John Ronald Reuel
Beast Quest	Adam,Blade
Heroes of Olympus	Rick Riordan
Percy Jackson	Rick Riordan
Dork Diaries	Rachael Renee Russell
Malory Towers	Enid Blyton
Club C.S.I	Ellie O'Ryan
Story Thieves	Riley, James
Famous Five	Enid Blyton
Artemis Fowl	Colfer, Eoin
Story Tree House	Griffiths Andy
Diary Of A Wimpy Kid	Jeff, Kinney
Goosebumps	R L Stine

The Baby-Sitters Club	Ann M. Martin
Ann M. Martin	Stephan Pastis
Frank Einstein	Jon Scieszka
LOCAL WRITERS	
Sugarbread	Jaswal, Balli Kaur
The Mudskipper	Yu, Ovidia
Chu Ju's House	Whelan, Gloria
The Lion Boy and The Drummer Girl	Pauline low
The House On Silat Road	S S Si-Hoe
Grandpa's Remedy	Jessie Wee
Unspoken	Cole, Henry
Triassic Trouble	Andy Chua
NON-FICTION SERIES	
100 Facts	Miles Kelly
BBC Earth: Do You Know? Level 3	(various authors)
BBC Earth: Do You Know? Level 4	(various authors)
How Its Made	Sue Barraclough
Making A Difference	Sue Barraclough
National Geography Kids Level 3	(various authors)
National Geography Kids Level 4	(various authors)
National Geography: Explore My World	(various authors)
I Wonder Why	(various authors)
Who Would Win?	Jerry Pallotta
MAGAZINES	
Think + Science	
Science Digest	
Science Adventures	
Smart Mathematicians	
Math Start	
Young Scientists Levels 3 & 4	

#### Appendix 3 – Sample Question for Situational Writing

(1) Study the flyer shown below carefully.



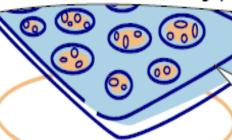
**Grand Opening on 20 December 2014** 

The largest cookie stall in South East Asia

More than 20 flavours of yummy cookies

baked fresh every day

Visit our first stall in Singapore at #01-02 Super Mall



Opening Day Promotion

Spend \$10 and receive 25g of chocolate chip



Open daily from 10 a.m. to 9 p.m.

\*Only valid from 12 p.m. to 3 p.m. on Opening Day

#### Your Task

You came across the flyer shown on page 1.

You know that your cousin, Pat, loves to eat cookies.

Write an email to Pat to tell her about the new cookie stall.

In your email, include the following key information:

- why you are writing to her
- where the cookie stall is located and its opening hours
- one reason why the cookie stall is special
- what she must do to get free cookies and when she can get them

You may reorder the points. Remember to write in complete sentences.

# Appendix 4 – Sample Question for Continuous Writing


The pictures below show what happened to your sister one day.

Based on these pictures, write a story of at least 120 words.

Give the story your own ending. You may use the given helping words and phrases. You may also include other details.




packing overseas holiday excited



sat on luggage help from parents succeeded



burst open shocked felt helpless



Appendix 5 – Composition Checklist				
Name: ( ) Class: P5 Mark:/30				
<b>Note:</b> Put a tick '✓' where applicable				
Content				
Fully relevant ideas, interesting, thoroughly developed				
Largely relevant ideas, fairly interesting, sufficiently developed				
Relevant ideas, some interest, slightly developed				
A few relevant ideas, mundane, mostly undeveloped				
Ideas largely irrelevant, unclear and confusing				
Language and Organisation				
<ul> <li>Hardly any errors in grammar / expression / spelling / punctuation</li> <li>Good use of appropriate vocabulary</li> </ul>				
Very good sequencing, paragraphing and linking of ideas				
A few errors in grammar / expression / spelling / punctuation				
Adequate use of appropriate vocabulary				
Good sequencing, paragraphing and linking of ideas				
Several errors in grammar / expression / spelling / punctuation				
Fairly adequate use of appropriate vocabulary				
Fairly good sequencing, paragraphing and linking of ideas				
Numerous errors in grammar / expression / spelling / punctuation				
Limited vocabulary				
Poor sequencing, paragraphing and linking of ideas				
Full of errors in grammar / expression / spelling / punctuation				
Very limited vocabulary				
Very poor sequencing, paragraphing and linking of ideas				
Teacher's signature / Date				

Parent's signature / Date

#### Appendix 6 - Sample Passage for Reading Aloud

Tom's parents want him to sleep at nine o'clock every night.


Every night, Tom's mother makes sure that he finishes his homework and dinner by eight o'clock. Then he is allowed to do anything he wants until bedtime. Usually Tom chooses to read a book. Sometimes when it is time for bed, Tom wants to continue reading because the story is so exciting.

"It's nine o'clock. Brush your teeth and go to bed," his mother told him nicely.

"Please, please, can I read some more? This is the best part of the story," Tom replied.

Tom's mother said very seriously, "If I have to keep telling you to go

#### Appendix 7 – Sample Question for Stimulus-Based Conversation



#### **Prompts for Stimulus-Based Conversation**

- (a) Look at the picture. Would you like to go to the book fair? Why / why not?
  - Which type of books would you buy? Why?
- Do you have a type of book that you enjoy reading? Tell us about it. (b)
- (c) How do you usually spend your free time? Would you prefer indoor or outdoor activities? Why?

Appendix 8 – Oral Checklist					
Name:	. ( )	Class: P5	Mark:	/30	
<b>Note:</b> Put a tick '√' where	applicat	ole			
Reading Aloud					
Clear and generally good pronunctions; appropriate variation			appropriate pau	ses, without	
Clear pronunciation, occasiona few hesitations; some variation				smooth delivery,	
Generally clear pronunciation, hesitations; a slight attempt to			; generally smoo	oth delivery, some	
Pronunciation difficult to unders noticeable hesitations; mostly r			errors; generally	y uneven delivery,	
Very unclear pronunciation, ma almost word-by-word; entirely r			s; very slow and	jerky delivery,	
Stimulus-based Conversat					
Gives personal responses which are developed; expresses clearly, uses appropriate vocabulary and structures, correct pronunciation; interacts well					
Gives personal responses with some development; expresses clearly, uses largely appropriate vocabulary and structures, mostly correct pronunciation; interacts fairly well					
Gives personal responses with little development; expresses unclearly at times, tries to use appropriate vocabulary and structures, fairly correct pronunciation; interacts reasonably well					
Gives a few personal responses with hardly any development; expresses with hesitations, inappropriate vocabulary and structures, poor pronunciation; interacts when there is much encouragement					
Gives almost no personal response; often gives single word responses with long and awkward pauses, pronunciation that affects understanding; unable to interact even with encouragement					
Teacher's signature / Date					
Parent's signature / Date					